

Yinson Production FY2025 Financial Results

28 March 2025



### Disclaimer



This document has been produced by Yinson Production Offshore Pte. Ltd. ("Yinson Production") exclusively for information purposes. This document may not be reproduced, redistributed or transmitted, in whole or in part, to any other person without the prior written consent of Yinson Production.

This document may contain projections, estimates, forecasts, targets, opinions, prospects, results, returns and forward-looking statements (together, "forward-looking statements") with respect to Yinson Production and its affiliates and subsidiaries the "Group") and the future business, performance, position and financial results of the Group and/or the industry in which it operates. Examples of forward-looking statements include statements made or implied about the Group's strategy, estimates of sales growth, financial results, cost savings and future developments in its existing business as well as the impact of future acquisitions and the Group's financial position. Forward-looking statements concern future circumstances and results and other statements that are not historical facts, sometime identified by the words "believes", "expects", "projects", "intends", "plans", "estimates", "aims", "foresees", "forecasts", "anticipates", "targets" and similar expressions. The forward-looking statements contained in this document, including assumptions, opinions and views of Yinson Production or cited from third party sources are solely opinions and forecasts which are subject to risks, uncertainties and other factors that may cause actual events to differ materially from any anticipated development. None of Yinson Production or any of its parent, subsidiaries or any such person's officers or employees provides any assurance that the assumptions underlying such forward-looking statements are free from errors nor does any of them accept any responsibility for the future accuracy of the opinions expressed in this document or the actual occurrence of the forecasted developments.

Statements of future events or conditions in this document, including projections, plans to reduce emissions and emissions intensity, sensitivity analyses, expectations, estimates, the development of future technologies, and business plans, are forwardlooking statements. Actual future results or conditions, including: demand growth and relative energy mix across sources, economic sections and geographic regions; the impacts of waves of COVID-19 or other pandemic; the impact of new technologies; production rates and reserve or resource changes; efficiency gains and cost savings; emission or emission intensity reductions; reductions in flaring; and the results of investments, could differ materially due to, for example, changes in the supply and demand for crude oil, natural gas, and petroleum and petrochemical products and resulting price impacts; the outcome of exploration and development projects; the outcome of research projects and the ability to scale new technologies on a costeffective basis; changes in law or government policy, including drilling regulations, greenhouse gas regulations, carbon taxes or regulations, and international treaties, the actions of competitors and customers, changes in the rates of population growth, economic development and migration patterns, trade patterns and the development and enforcement of global, regional and national mandates, military build-us or conflicts, unexpected technological developments, general economic conditions, including the occurrence and duration of economic recessions, unforeseen technical or operational difficulties, the pace of regional or global recovery from the COVID-19 pandemic and actions taken by governments or consumers resulting from the pandemic or other local, regional or global events.

The material contained in this document may include information derived from publicly available sources that have not been independently verified. Certain information in this document is based on management estimates. Such estimates have been made in good faith and represent the current beliefs of members of management. Those management members believe that such estimates are founded on reasonable grounds. However, due to their nature, estimates may not be correct or complete. Where this document quotes any information or statistics from an external source, it should not be interpreted that Yinson Production, or the Group has adopted or endorsed such information or statistics as being accurate or complete. No representation or warranty whatsoever, express or implied, is made as to, and no reliance should be placed on, the accuracy, completeness, consistency or the reliability of the information contained in this document, and nothing contained in this document is or should be relied upon as a promise, warranty or representation. Neither Yinson Production nor any of its parent, subsidiaries or any such person's officers or employees accepts any liability whatsoever arising directly or indirectly form the use of this document. Nothing in the information provided should be construed as legal, financial, accounting, tax or other advice.

Energy demand modelling aims to replicate system dynamics of the global energy system, requiring simplifications to limit a great deal of complexity. In addition, energy demand scenarios require assumptions on a variety of parameters. As such, the outcome of any given scenario using an energy demand model comes with a high degree of uncertainty. Third-party scenarios discussed in this document reflect the modelling assumptions and outputs of their respective authors, not Yinson Production, and their use or inclusion herein is not an endorsement by Yinson Production of their underlying assumptions, likelihood or probability. A reference to Yinson Production's support of a third-party organization within this document does not constitute or imply an endorsement by Yinson Production of any or all of the positions or activities of such organization.

Yinson Production assumes and accepts no obligation to update the statements contained in this document or to conform these statements to actual results, unless required by applicable law and/or regulations.

By attending this document, you acknowledge that you will be solely responsible for your own assessment of the market and the market position of Yinson Production and the Group and that you will conduct your own analysis and be solely responsible for forming your own view of the businesses of Yinson Production and/or the Group (including potential future performance).

A more comprehensive discussion of the risk factors that may impact Yinson Production's business can be found in the latest Annual Report of Yinson Holdings Berhad ("YHB"), a of copy which can be found on YHB's corporate website, www.yinson.com.



## Recap of the financial year 2025

Value creation for our clients



- FPSO Maria Quitéria delivered and achieved first oil on 15 October 2024
- FPSO Atlanta delivered and achieved first oil on 31 December 2024
- Unparallelled uptime of almost 100%
- Post closing: Agogo FPSO sail away to Angola (14 March)

**Commitment to sustainability** 



> Agogo FPSO best emission standards

Acquisition of Stella Maris CCS, expanding our carbon capture and storage ecosystem A strong market and financial position



Market demand for 10 FPSOs per year

- Focus on West Africa, SE Asia and South America where we have presence
- We secured USD 1 billion equity from consortium of investors
- Successful debut in DCM with two bond placements



# Value creation by a continuously strong operational track record

Average fleet uptime

	FY2024				FY2025						
Commercial uptime <sup>1</sup>	100.0% 100.0		100.0%	% 100.0%		100.0%				99.6% average 5-ye	
		100.0%		100.0%		100.0%		99.5%	_	> technical uptime	
	99.8%		99.8%		99.7%		99.3%				
Technical uptime		99.9%		99.5%		99.5%		99.3%			
	Q1	Q2	Q3	Q4	Q1	Q2	Q3	Q4			

### Safety performance

	FY2024	FY2025		
Fatalities	0	1 <sup>3</sup>		
Lost Time Injury	2	3		LTIF: 0.13 (Industry benchmark: 0.24)
Medical Treatment Case	11	8		
Restricted Work Case	4	3		TRIF: 0.47
First Aid Case	23	18		(Industry benchmark: 0.94)
Lost Time Injury Frequency (LTIF) <sup>2</sup>	0.05	0.13		
Total Recordable Injury Frequency (TRIF) <sup>2</sup>	0.33	0.47		

Note(s):

1) Commercial uptime includes bonus for unused maintenance days up to and including Q3 FY2025. From Q4 FY2025 onwards, commercial uptime excludes bonus days.

2) Calculations are based on 12 month rolling cycle.

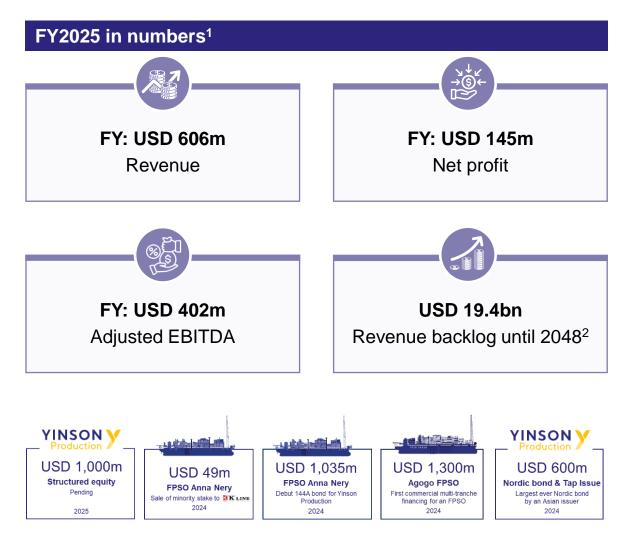
Includes one fatality involving a subcontractor's employee at a fabrication facility in Batam, Indonesia. The facility is managed without direct operational control by Yinson Production. Immediate medical assistance was provided, but the individual tragically passed away. Yinson Production continues to provide governance, risk, 3 and compliance guidance to subcontractors.



# Financial highlights FY2025

### Key financial highlights<sup>1</sup>

- Robust financial results with record full-year Adjusted EBITDA of USD 402m (up 34% YoY)
- Refinancing of corporate loan and project financing for *FPSO Anna Nery;* de-risked balance sheet by extending debt maturity profile with no maturity before FY2029
- No unfinanced capex following the successful closing of the USD 1.3bn project financing for the *Agogo FPSO*
- Sale of 11.8% ownership stake in *FPSO Anna Nery* to K-Line and subsequent deconsolidation of Yinson Boronia Consortium
- FPSO Maria Quitéria and FPSO Atlanta commence multi-year charters following first oil in October and December 2024
- Signing of a USD 1bn structured equity private placement to a consortium comprising ADIA, BCI and RRJ Capital<sup>3</sup>
- Introduction of Enterprise Reporting, adopting operating lease instead of finance lease and applying proportional consolidation



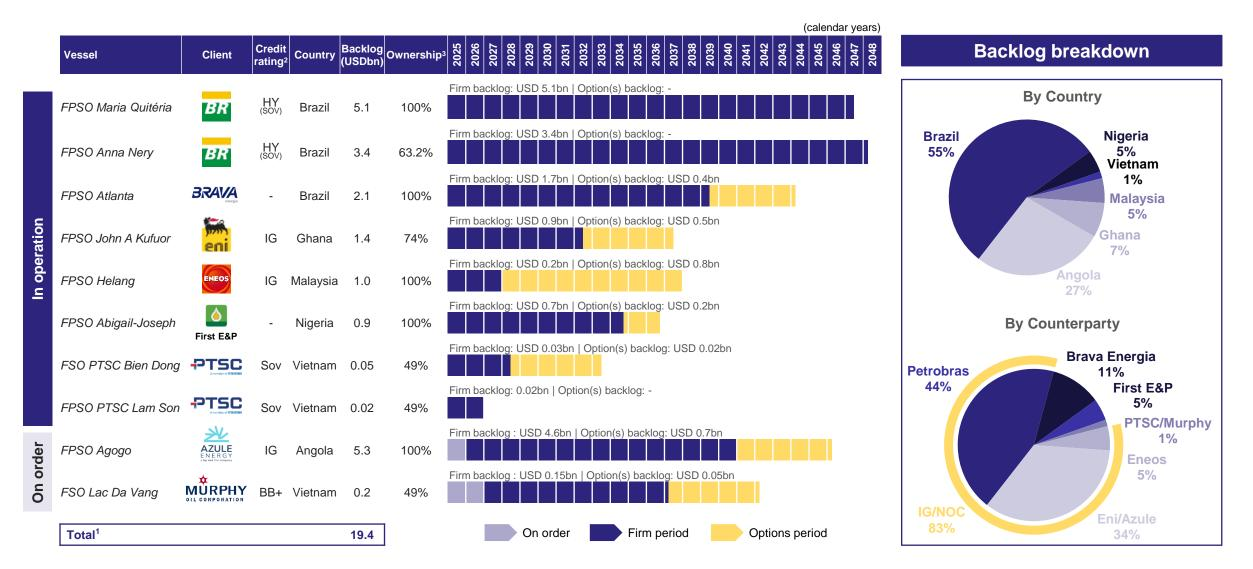
- 2) Contract backlog as at 31 January 2025 (including options) based on Enterprise Reporting, i.e. only recognising Yinson Production's share based on equity ownership. Under IFRS Reporting with full consolidation, contract backlog is USD 20.3 billion.
- 3) Pending closing

Note(s):

<sup>1)</sup> Effective FY2025, Yinson Production has adopted Enterprise Reporting as a complementary disclosure to the statutory IFRS reporting. Under Enterprise Reporting, we adopted operating lease instead of finance lease and apply proportional consolidation based on Yinson Production's share in assets.

## Strong contract backlog of USD 19.4bn<sup>1</sup> until 2048





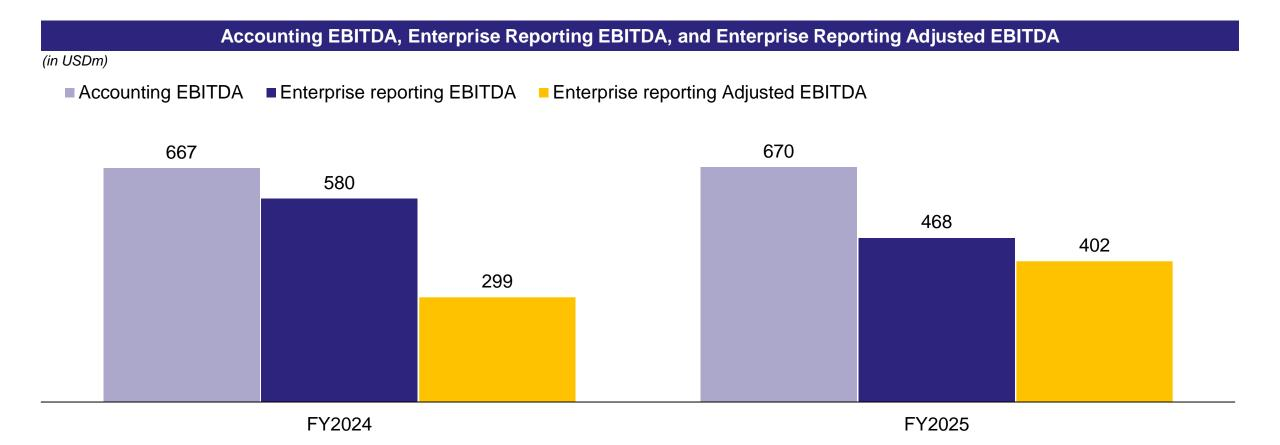
#### Note(s):

1) Contract backlog as at 31 January 2025 (including options) based on Enterprise Reporting, i.e. only recognising Yinson Production's share based on equity ownership. Under IFRS Reporting with full consolidation, contract backlog is USD 20.3 billion.

HY (sov) represents high yield but at sovereign rating, IG represents investment grade.

3) Yinson Production also has partial ownership in some of the O&M entities (which receives the O&M income). This is the case for FPSO John A Kufuor with 49% ownership and FPSO Abigail-Joseph with 40% ownership.



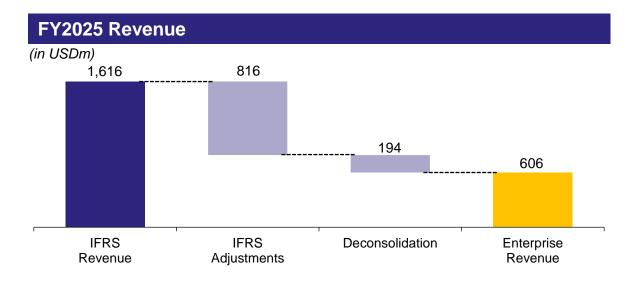


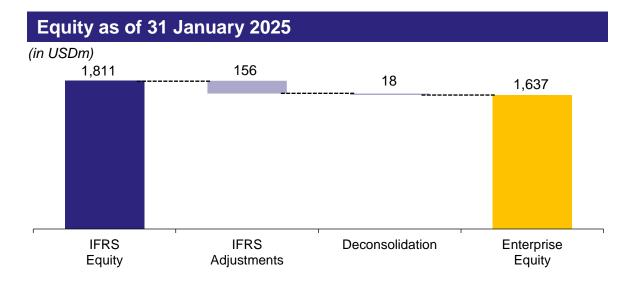
Enterprise Reporting is replacing the previous pro-forma cash EBITDA calculation

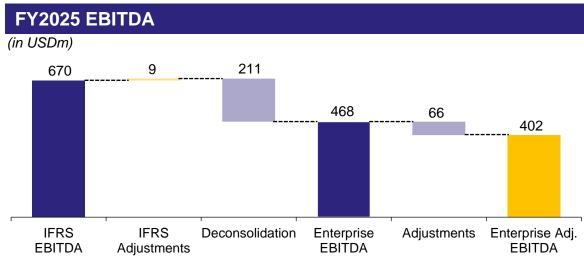
The decline in Enterprise Reporting EBITDA is primarily due to lower milestones payments for Agogo FPSO as majority of the milestones were achieved earlier



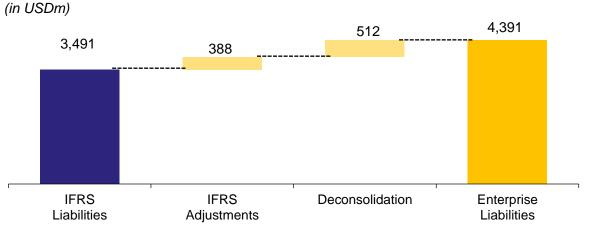
# From IFRS to Enterprise Reporting





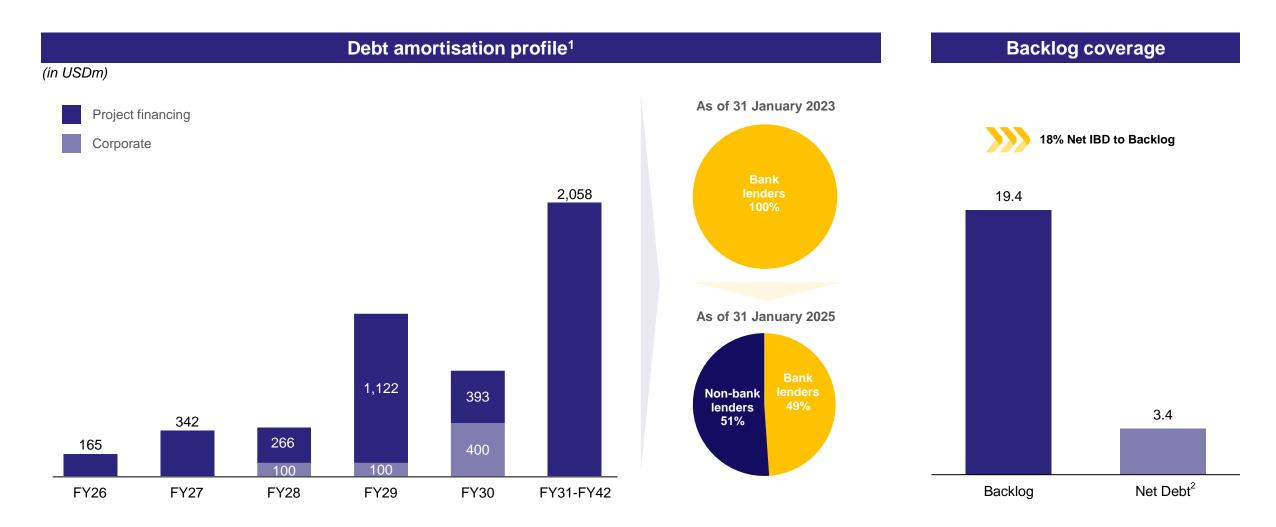






# Robust capital structure with no major debt maturity in the medium term





#### Notes(s): 1) Pro forma amortisation profile including the Tap Issue, capitalised interest and FPSO Atlanta financing.

2) Net Debt = Borrowing and lease liabilities minus Cash and bank balances



# Compliance with all financial covenants and the listing requirement<sup>1</sup>

# Cash and cash equivalents of the group of no less than USD 50m Cash and Cash equivalents USD 261m Parent DSCR of at least 1.50:1 Cash Flow Available for Debt Service USD 395m, and Debt Service USD 55m **DSCR 7.2** 3 Equity of at least USD 1,250m Equity USD 1,742m (excluding non-controlling interest) Listed on Euronext Oslo Børs as of 31 January under the ticker YPCOR01



### New assets on track

### Agogo FPSO





- Sail away to Angola on 14 March 2025 following the completion of deepwater testing
- Project is nearly four months ahead of schedule
- > 27.7 million manhours spent
- First oil is expected in Q3 2025

### FSO Lac Da Vang



- JV with PTSC has secured a contract with a subsidiary of Murphy Oil Corporation for a new FSO in Vietnam
- Steel cutting ceremony held in February 2025 at Nantong, China
- Contract has 10-year firm period and 5-year options
- The FSO will be a newbuild double-hull vessel with storage capacity of around 500,000 barrels
- First oil is expected by end-2026



### Investor relations contacts



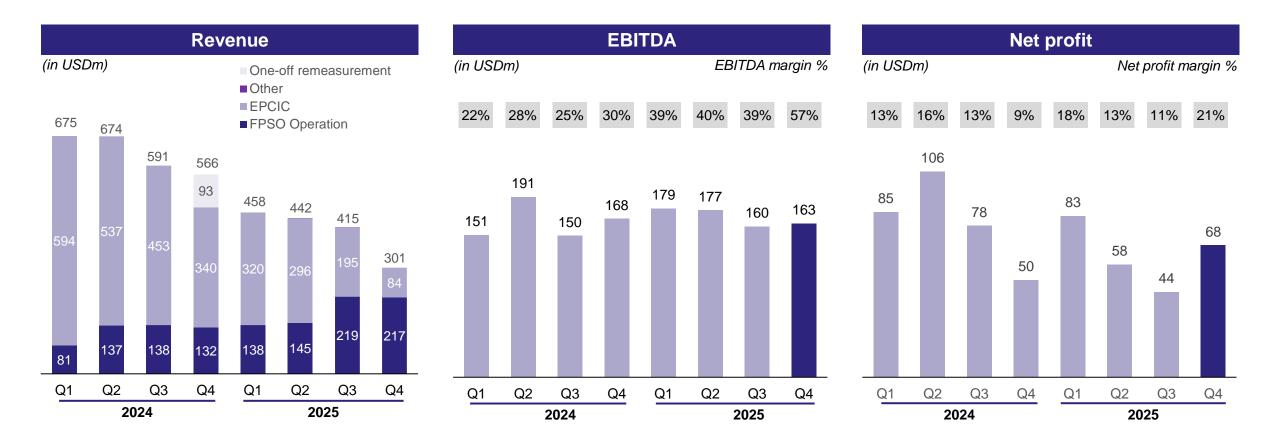
Passionately delivering **powerful** solutions www.yinson-production.com





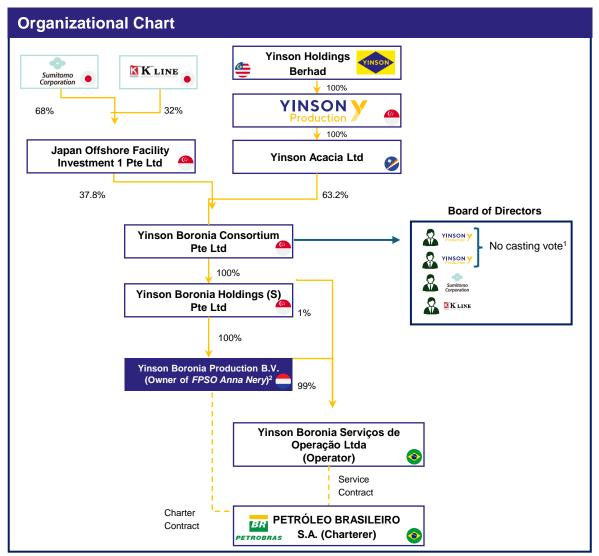
# Appendix

# FPSO operations revenue up and EPCIC revenue down (IFRS Accounting)



YINSON Production

# Deconsolidation of YBC (FPSO Anna Nery) has no effect on bondholders



#### Notes(s)

Issuer of the USD 1,035m project bond.

### Background & rationale

- Deconsolidation: Yinson Production relinquished its casting vote on YBC's board effective 31 January 2025, resulting in FPSO Anna Nery's deconsolidation from Yinson Production's financial statements without impacting Enterprise Reporting
- **FPSO Anna Nery ownership**: Yinson Production continues to indirectly hold a 63.2% stake in YBC, with the remaining shares held by Sumitomo and K-Line
- Stake Reduction Plan: Yinson Production anticipates further equity sell down opportunities to further scale the platform whilst keeping majority stakes

### Implications

- Implications to bondholders
  - Yinson Production Offshore Pte Ltd: No Impact Financial position and operations remain unaffected
  - Yinson Boronia Production BV: No Impact Cash flows remain unchanged
- Implications to IFRS Financial Reporting
  - Deconsolidation of assets and debt and reclassification of net income through non-controlling interest
  - A one-time accounting gain to be recognized in P&L, with a gearing reduction as FPSO Anna Nery's USD 1bn project bond liability is deconsolidated
- No impact on reported results; while revenue, gross profit, and EBITDA decrease, net income remains unchanged



### **Financial Report**

### YINSON Y

### YINSON PRODUCTION OFFSHORE PTE LTD AND ITS SUBSIDIARIES

(Incorporated in Singapore. Registration Number: 201429097M)

### UNAUDITED INTERIM CONDENSED CONSOLIDATED FINANCIAL STATEMENTS

For the nine months period ended 31 October 2024

#### TABLE OF CONTENTS

	Pages
INAUDITED QUARTER CONDENSED CONSOLIDATED INCOME STATEMENT	3
INAUDITED QUARTER CONDENSED CONSOLIDATED STATEMENT OF COMPREHENSIVE NCOME	4
INAUDITED INTERIM CONDENSED CONSOLIDATED INCOME STATEMENT	5
INAUDITED INTERIM CONDENSED CONSOLIDATED STATEMENT OF COMPREHENSIVE INCOME	6
CONDENSED CONSOLIDATED STATEMENT OF FINANCIAL POSITION	7-8
INAUDITED INTERIM CONDENSED CONSOLIDATED STATEMENT OF CHANGES IN EQUITY	9
INAUDITED INTERIM CONDENSED CONSOLIDATED STATEMENT OF CASH FLOWS	10-1
IOTES TO THE UNAUDITED INTERIM CONDENSED CONSOLIDATED FINANCIAL STATEMENTS	
BASIS OF PREPARATION	12 – 1
SEASONAL OR CYCLICAL FACTORS	13
UNUSUAL ITEMS DUE TO THEIR NATURE, SIZE OR INCIDENCE	13
CHANGES IN ACCOUNTING ESTIMATE	14
CHANGES IN THE COMPOSITION OF THE GROUP	14
SEGMENT INFORMATION	15 – 1
.1 REVENUE AND SEGMENT RESULTS	16-1
.2 FINANCE COSTS	17
.3 SHARE OF RESULTS OF JOINT VENTURES AND ASSOCIATES	17
.4 CONSOLIDATED PROFIT AFTER TAX	17
.5 CONSOLIDATED STATEMENT OF FINANCIAL POSITION	18
INCOME TAX EXPENSE	18
EARNINGS PER SHARE	19
ACQUISITION AND DISPOSALS OF PROPERTY, PLANT AND EQUIPMENT	19
0 FAIR VALUE HIERARCHY	19
1 LOANS AND BORROWINGS	20
2 DIVIDEND PAID	21
3 CAPITAL COMMITMENT	21
4 CONTINGENT LIABILITY AND CONTINGENT ASSET	21
5 MATERIAL EVENTS AFTER THE REPORTING DATE	21
6 RELATED PARTY DISCLOSURES	22
7 AUDITORS' REPORT ON PRECEDING ANNUAL FINANCIAL STATEMENTS	22
8 AUTHORISED FOR ISSUE	22
	2

The financial report for Q4 FY2025 ending 31 January 2025 has been published on the Yinson Production website:

### www.yinson-production.com/investors

This report and the report of the issuer of the corporate bond, Yinson Production Financial Services Pte Ltd, including the incurrence tests have been uploaded to the portal of Nordic Trustee